# 1 5. Reference models (RMs)

## 2 5.2 RM descriptions for end stations

#### 3 5.2.2 ILLC sublayer

4 The LLC sublayer is between the MAC sublayer and the Network layer (Layer 3 )in the OSI model. In IEEE 5 802, the functions in the LLC are defined in IEEE 802.1 standards. Among the functions that can be present 6 in the LLC are:

7	1)	IEEE Std 802.1AE <sup>™</sup> provides MAC security with connectionless user data confidentiality,
8		frame data integrity, and data origin authenticity by media access independent protocols and
9		entities that operate transparently to MAC clients.Link Aggregation
10	2)	IEEE Std 802 1AX <sup>TM</sup> provides the ability to aggregate two or more links together to form a

102)IEEE Std 802.1AX™ provides the ability to aggregate two or more links together to form a11single logical link at a higher data rate.

12 3) IEEE Std 802.1X provides authentication, authorization, and cryptographic key agreement
 13 mechanisms to support secure communication between end stations connected by IEEE 802
 14 networks.

15 NOTE: Prior to the 2014 revision of this standard, the LLC layer was defined as only the functions described in IEEE 16 Std 802.2. However, this did not allow for the other end-station functions developed by various IEEE 802.1 standards. In 17 addition, IEEE Std 802.2 has been withdrawn. Since 2014, the LLC layer has been defined to include all of the relevant 18 functions that occur between the MAC sublayer and the Network Layer (Layer 3).

19 In addition, to support other functions, <examples here, TSN, DCN??>, tags are added to and removed from 20 the data unit, as illustrated in Fig. <Figure like Norm Finn has submitted>.

21

# **9.** Protocol identifiers and protocol multiplexing

## 29.1 Introduction

<sup>3</sup> A key function of the LLC sublayer is to support the multiplexing and demultiplexing of multiple network <sup>4</sup> layer protocols over an IEEE 802 network.

5 Within the network layer, entities can exchange data by a mutually agreed protocol mechanism. A pair of 6 entities that do not support a common protocol cannot communicate with each other. For multiple network 7 layer protocols to operate over an IEEE 802 network, the transmitting and receiving HLPDEs of the LLC 8 sublayer cooperate to identify the network layer protocol to be invoked for each service data unit delivered 9 by the lower layer.

10 A network-layer protocol is identified within the LLC sublayer by means of a protocol identifier of a 11 specific protocol type, associated with the protocol. Three specific types of protocol identifier are supported:

a) E-Type: The E-Type protocol identifier is an EtherType, which is a two-octet identifier, in the range
 from 06-00 through FF-FF, that is uniquely assigned to a protocol. Assignments are made and
 recorded by the IEEE Registration Authority1. Two EtherType values, known as the Local Experi mental EtherTypes, do not reflect global protocol assignments but instead are assigned for use by
 local administrators who decide on their local mapping to protocols.

17 NOTE 1—While every E-Type protocol identifier is an EtherType, not all EtherTypes are E-Type PIs. For example, 18 some EtherType values are assigned to indicate specific Layer 2 functionality rather than a network-layer protocol; in 19 these cases, a network-layer PDU is typically encapsulated and carried later in the frame.

b) L-Type: The L-Type protocol identifier is an LSAP address, which is a one-octet identifier that is
 uniquely assigned to a protocol. LSAP address assignments are made and recorded by the IEEE
 Registration Authority<sup>24</sup>.

23 NOTE 2—While every L-Type protocol identifier is an LSAP address, not all LSAP address are L-Type PIs. For exam-24 ple, some LSAP address values are assigned to indicate specific Layer 2 functionality rather than a network-layer proto-25 col; in these cases, a network-layer PDU is typically encapsulated and carried later in the frame.

26 c) O-type identifier: This five-octet identifier is created under the authority of an OUI, OUI-36, or CID

assignee by appending bits to the OUI, OUI-36, or CID assignment. The O-type identifier allows the
 OUI, OUI-36, or CID assignee to derive globally-unique protocol identifiers without an external

29 registration authority.

30 Because each protocol identifier type is a different length, the protocol identifier type of a protocol identifier 31 follows from its length. The types are also distinguishable by numeric value. The largest valid L-type value 32 is 0xFE (254). Valid E-type values are within the range 0x0600 (1536) to 0xFFFF (65 535). The O-type 33 value is always greater than 0xFFFF.

34 In IEEE 802 networks, the protocol identifier is encoded into a protocol identification field (PIF) that is 35 incorporated as the initial octets of the LPDU, prepended to the higher-layer protocol data unit, as shown in 36 Figure 1. In principle, the LPDU is carried as a MAC service data unit and is opaque to the MAC; use of the 37 LPDU structure is limited to the LLC endpoints of the IEEE 802 network. Some exceptions to this 38 opaqueness are specified in IEEE 802 standards; for example, the first two octets of the LPDU are exposed 39 to the Ethernet MAC of IEEE Std 802.3.

<sup>40</sup> Two forms of encoding a protocol identification field are specified. With either of these two encoding forms, <sup>41</sup> the encoding includes sufficient information for the receiving HLDPE to: a) identify the protocol

<sup>&</sup>lt;sup>24</sup>More information can be found at <u>https://standards.ieee.org/products-programs/regauth/</u> and <u>https://regauth.standards.ieee.org/standards.iee</u>




Figure 1—LPDU including prepended PIF

1 identification field; b) determine the protocol identifier type; and c) identify the protocol identifier. The 2 HLDPE is then enabled to strip the PIF from the data payload and forward the resulting payload to the 3 network-layer protocol that is associated with the protocol identifier.

4 Three PIF encoding forms are specified, each of which allows the HLDPE to parse the PIF for any of the 5 three protocol identifier types. These are:

6 1) Type 1 PIF encoding, which is reserved;

2) Type 2 PIF encoding, which does not use a Length/Type field; and

8 3) Type 3 PIF encoding, which makes use of a Length/Type field.

9 While the two PIF encoding forms are each capable of supporting all protocol identifier types, no provision
10 is made herein for the HLDPE to ascertain which of the two encoding forms was applied at the source.
11 Without such information, the HLDPE cannot parse the data payload to identify the PIF. This standard
12 presumes that the HLDPE is aware of the encoding form used.

13

7

<sup>14</sup> Various network and higher layer protocols have been assigned reserved LPD addresses or EtherTypes, as <sup>15</sup> recorded by the IEEE RA<sup>25</sup>. These addresses permit multiple protocols to operate over a single MAC entity.

16 This clause describes the protocol identifiers used for the LPD and EPD methods as well as a protocol 17 identifiers based on OUI-36.

18 The EPD method shall be the primary specified means for protocol identification at the LLC sublayer in 19 IEEE 802 standards developed after January 2011<sup>26</sup>, excluding amendments to existing standards.

20 Four types of Protocol Identifier that have been standardized for use in IEEE 802 LANs:

- a) EtherTypes, 9.2
- 22 b) OUI Extended EtherType Identifiers, 9.3

23 NOTE 1—OUI Extended EtherType Identifiers were first standardized in IEEE Std 802-2014.

c) LLC addresses, 9.4

25 d) SNAP Identifiers, 9.5

26 NOTE 2—IEEE Std 802-2014 introduced the term SNAP identifier, derived from prior descriptions of the encoding of 27 those identifiers.

28 Two MAC dependent Protocol Identifier encoding formats, each capable of encoding any one of the four 29 Protocol Identifier types in the initial octets of any given user data frame transmitted on an IEEE 802 30 Network:

1) Ethernet Protocol Discrimination (EPD, 1.7) as used by Ethernet (IEEE Std 802.3).

<sup>&</sup>lt;sup>25</sup>More information can be found at <u>https://standards.ieee.org/products-programs/regauth/</u>.

<sup>&</sup>lt;sup>26</sup>IEEE Std 802.2<sup>TM</sup>-1989 (reaffirmed 2003) was administratively withdrawn as an IEEE standard on 11 January 2011 in deference to the stabilized standard ISO/IEC 8802-2:1998 where the same material continues to be available.

1 NOTE 3—EPD can also be identified as Length/Type encoding.

2 2) LLC Protocol Discrimination (LPD, 1.8) as used, e.g., by Token Ring (IEEE Std 802.5).

3 NOTE 4—IEEE Std 802.5 [An] has been withdrawn, but provides useful background for the development and mainte-4 nance of this document as there is no prospect of changes to that standard. The provisions of this document do not 5 depend on IEEE Std 802.5.

6 Requirements for conversion between EPD and LPD encoding in end stations and bridges, and for 7 consistent use of EPD encoding in the protocol data of that frames that can be bridged.

8 NOTE 5—A bridge that relays a frame between LANs that use the same protocol identifier encoding is not required to 9 modify a relayed frame. The transformation between EPD and LPD encodings is specified by reference to Clause 12 of 10 IEEE Std 802.1AC-2016. IEEE Std 802.1Q Bridges and Bridged Networks mandates use of the MAC Internal Sublayer 11 Service (ISS) as specified by IEEE Std 802.1AC.

12 The use of both EtherTypes and LLC Addresses and different encodings (EPD, LPD) reflects, in part, their 13 use by different organizations to meet different requirements prior to the standardization of IEEE 802 LANs. 14 Two additional types [1.2 a.2), a.4)] allow protocol specification and protocol identifier assignment by 15 organizations that have been assigned an OUI or OUI-36, without the need for an additional registration 16 authority assignment. Specific EtherType values have also been reserved for experimental use (1.3.1).

17 Future protocols that are intended for widespread use should be identified by an EtherType, subject to 18 meeting the criteria for EtherType assignment (). These criteria include the availability of the protocol 19 specification, and protocol procedures that accommodate enhancements to the protocol without requiring the 20 assignment of additional EtherTypes (see n.n for guidelines).

21 Future IEEE 802 media-access method standards shall support EPD encoding of EtherTypes, LLC 22 Addresses, and OUI Extended EtherType Identifiers. Amendments to existing standards may continue to 23 support LPD encoding. Amendments to an existing standard that currently support only LPD may add EPD 24 support as an additional capability, selectable on a per LAN, per station, per peer, or per frame basis as 25 determined by the interoperability requirements for that standard. Annex F discusses the standardization of 26 such capabilities.

## 27 9.2 EtherTypes and E-type protocol identifiers

#### 28 9.2.1 Format, function, and administration

<sup>29</sup> EtherType values are assigned by the IEEE RA<sup>27</sup>. An EtherType is a sequence of 2 octets, interpreted as a <sup>30</sup> 16-bit numeric value with the first octet containing the most significant bits and the second octet containing <sup>31</sup> the least significant bits. Values in the 0–1535 range are not available for use.

32 Some EtherTypes are assigned as E-Type protocol identifiers and are associated with higher-layer protocols, 33 typically network-layer protocols. Examples of such EtherTypes are 0x08-00 and 0x86-DD, which are used 34 to identify IPv4 and IPv6, respectively.

35 Some EtherTypes not assigned as E-Type protocol identifiers but are instead used within Layer 2. Examples 36 of such EtherType are the OUI Extended EtherType 0x88-B7 and the LLC Encapsulation EtherType 0x88-37 70. The specifications associated with Layer 2 EtherTypes provides guidance as to how to parse the 38 remainder of the data field to extract the protocol identifier.

<sup>&</sup>lt;sup>27</sup>More information on EtherTypes can be found on the IEEE RA web site, <u>https://standards.ieee.org/products-programs/regauth/ether-type/.and https://regauth.standards.ieee.org/standards-ra-web/pub/view.html#registries</u>.

#### 19.2.2 Public EtherType assignments subset

<sup>2</sup> The IEEE Registration Authority (RA) provides a public listing of EtherType assignments<sup>28</sup>. Many of these <sup>3</sup> are for private or proprietary purposes. However, others are incorporated into well-known standards. In <sup>4</sup> some cases, the IEEE RA Public Listing for an EtherType identifies an assignee without explicitly <sup>5</sup> identifying the standards in which the use of that EtherType is specified. For ready reference by users and <sup>6</sup> developers of such standards, Annex F identifies some well-known EtherTypes and the protocols they <sup>7</sup> identify. This subset is derived by combining the EtherTypes listed in the ietf-ethertypes YANG module <sup>8</sup> specified in IETF RFC 8519 [B19] with the subset of EtherTypes defined by IEEE 802 Standards (e.g., <sup>9</sup> IEEE 802.1Q, 802.3, etc.) and as provided by participants that developed this standard. Information on <sup>10</sup> products released after that date can be found on the IEEE SA Registration Authority web site: <u>https://</u> <sup>11</sup> <u>standards.ieee.org/products-programs/regauth/ethertype/</u> and <u>https://regauth.standards.ieee.org/standards-</u> <sup>12</sup> <u>ra-web/pub/view.html#registries</u>. The subset in Table F.1 and in F.3 is provided solely for the convenience <sup>13</sup> of users of this standard and does not constitute an endorsement by IEEE of the listed protocols.

14 The EtherType public listing includes the following fields, specified by the EtherType assignee:

- 15 Assignment The hexadecimal representation of the EtherType.
- <sup>16</sup> Assignment Type The type is EtherType<sup>29</sup>.
- 17 **Company Name** The registrant of the Assignment.
- 18 Company Address The address of the registrant.
- 19 **Protocol** A brief protocol description, as provided by the registrant.

20 This Standard includes the following fields in Table F.1 for use by the YANG module:

- a) Friendly Name A short alphanumeric name for the Assignment that is unique within the YANG
   module in F.2 and is used to enumerate the entry.
- 23 b) Short Description A short description of the assigned protocol per its typical usage.
- 24 c) **Reference** A reference to a standard associated with the EtherType assignment.

25 A YANG model representation can be found in F.3.2.

#### 26 9.2.3 EtherType sub-protocol encoding

27 The EtherType identifier space is a finite resource. When the IEEE Registration Authority assigns an 28 EtherType to an organization, it specifies that the usage should be extensible to alternative variations of the 29 protocol and to new versions. This protects the resource against premature exhaustion due to repeat 30 assignment requests from a single user. Such usage also benefits the assignee, since attaining an assignment 31 requires time, effort, and funds.

<sup>32</sup> In order to allow for a single EtherType to multiplex various sub-protocols and versions, a protocol subtype <sup>33</sup> and a protocol version identifier should be used. Figure 2 is an example of the EtherType in a PIF, or at the <sup>34</sup> end of a PIF. As shown, the PIF is followed by additional fields that, together with the PIF, form the sub-<sup>35</sup> protocol information field (SPIF). While the contents of the PIF are sufficient to identify the protocol <sup>36</sup> sufficiently for the HLPDE to direct to the frame to the correct higher-layer protocol, the contents of the <sup>37</sup> protocol subtype and protocol version identifier are intended to be used within the higher-layer protocol to <sup>38</sup> direct the frame to the correct sub-protocol. The lengths of the protocol subtype and the protocol version

<sup>&</sup>lt;sup>28</sup>The EtherType public listing is the public view of the EtherType registry managed by the Registration Authority (see <u>https://stan-dards.ieee.org/regauth</u>).

<sup>&</sup>lt;sup>29</sup>EtherType is the only assignment type for the records in the EtherType public listing.

1 identifier fields, as well as their order of appearance within the frame, are not constrained by this standard 2 but are determined by the user. The IEEE 802 network has no visibility into this structure.




Figure 2—Example of sub-protocol encoding

#### 3 9.2.4 Local Experimental EtherTypes

4 In order to allow users to conveniently operate E-Type protocol identification without a unique assignment, 5 two EtherType values, known as the Local Experimental EtherTypes, are assigned use within a locally 6 administered network. The values of the Local Experimental EtherTypes are listed in Table 1.

Name	Value
Local Experimental EtherType 1	88-B5
Local Experimental EtherType 2	88-B6
OUI Extended EtherType	88-B7

Table 1—Assigned EtherType values

7 Within that network, a local administrator is free to use a Local Experimental EtherType and to assign 8 subtypes for protocol development purposes. However, by virtue of the way these EtherTypes are intended 9 to be used, the following practical and administrative constraints apply to their use:

a) Since the format for protocols using the Local Experimental EtherTypes does not contain a means to 10 identify the administrative domain, it might not be possible to identify the protocol of a frame if 11 protocols developed within different administrative domains using Local Experimental EtherTypes 12 are used in the same network. Hence, the use of these EtherTypes to identify protocols can only be 13 achieved reliably if all uses of the EtherTypes are within the control of a single administrative 14 15 domain. Therefore, these EtherTypes shall not be used in protocols or products that are to be released for use in the wider networking community, as freeware, shareware, or any part of a 16 company's commercial product offering. Products shall be transitioned to a product EtherType 17 before it is deployed in an environment outside the developing organization's administrative control, 18 for example, when deployed with a customer or any other connected environments for testing. 19

b) Local Experimental EtherType shall not be permanently assigned for use with a given protocol or
 protocols.

c) End stations that bound any administrative domain should be configured to prevent frames
 containing a Local Experimental EtherType from passing either into or out of a domain in which its
 contents can be misinterpreted. For example, the default configuration of any firewall should be to
 not pass this EtherType.

26 aA Local Experimental EtherType is processed by the HLPDE in the same manner as other E-Type 27 identifiers, using either Type 3 PIF encoding or Type 2 PIF encoding. However, in order to allow for a 28 single Local Experimental EtherType to multiplex various experimental protocols, sub-protocols, and 29 versions within the same experimental network, a protocol subtype and a protocol version identifier shall be 30 used in conjunction with the Local Experimental EtherType value, as illustrated in Figure 2.

## 19.3 LSAP addresses and L-type protocol identifiers

2 LSAP addresses values are assigned by the IEEE RA. An LSAP addresses is a sequence of 8 bits, interpreted 3 as a numeric value. The least significant bit is set to 0 for individual identifiers. All LSAP addresses are 4 individual identifiers.

<sup>5</sup> Some LSAP addresses are assigned as L-Type protocol identifiers and associated with higher-layer <sup>6</sup> protocols. An example is 0x42, which is used to identify the bridge protocol data unit of IEEE Std 802.1Q.

7 Some LSAP addresses are not assigned as L-Type protocol identifiers but are instead used within Layer 2. 8 An example of such an LSAP address is 0xAA which is used in SNAP encoding.

9 LSAP address 0xFE is the basis of an extensible identifier format, as specified in ISO/IEC TR 9577:1999. 10 One use of that extensible protocol identification is the IS-IS protocol of IEEE Std 802.1Q.

<sup>11</sup> The IEEE Registration Authority (RA) provides a public listing of LSAP addresses<sup>30</sup>.

## 12 9.4 O-type protocol identifiers

13 The O-Type protocol identifier is a five-octet value that, while not directly assigned by a registration 14 authority, is nevertheless intended to allow a globally-unique association to a protocol. The O-Type protocol 15 identifier is created under the authority of an OUI, OUI-36, or CID assignee by appending bits to the OUI, 16 CID, or OUI-36 assignment. The assignee is exclusively authorized to create O-Type identifiers using their 17 OUI, OUI-36 or CID.

18 An O-type identifier created by the assignee of an OUI or CID is illustrated in Figure 3.

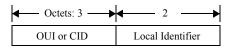


Figure 3—Protocol identifier composed of an OUI or CID

19 An O-type identifier created by the assignee of an OUI-36 is illustrated in Figure 3.



Figure 4—Protocol identifier composed of an OUI or CID

## 20 9.5 PIF Encoding


21 The encoding of protocol identifier does not change the meaning of the protocol identifier or its association 22 to a protocol. For example, the protocol identified by a particular E-Type EtherType is identical, regardless 23 of its PIF encoding. The same is true of L-Type and O-Type identifiers. If a bridge transforms the PIF 24 encoding of a frame while relaying, the receiving end station will nevertheless be able to ascertain the 25 destination protocol as long as it knows the final PIF encoding form.

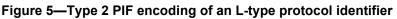
<sup>&</sup>lt;sup>30</sup>The LSAP address public listing (<u>https://standards.ieee.org/products-programs/regauth/llc/public/</u>) is the public view of the LSAP address registry managed by the IEEE Registration Authority

## 1 9.5.1 Type 2 PIF encoding

## 29.5.1.1 Type 2 PIF encoding of an L-Type protocol identifier

<sup>3</sup> Type 2 PIF encoding of an L-Type protocol identifier entails embedding the protocol identifier as shown in <sup>4</sup> Figure 5.





5 Note that for this encoding, the protocol identifier is duplicated in the PIF.

6 NOTE—The special case of L-type protocol identifier value of 0xAA is disallowed in this encoding.

#### 7 9.5.1.2 Type 2 PIF encoding of an E-Type protocol identifier

8 Type 2 PIF encoding of an E-Type protocol identifier entails embedding the protocol identifier as illustrated 9 in Figure 6.

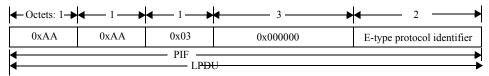


Figure 6—Type 2 PIF encoding of an E-type protocol identifier

<sup>10</sup> Note that the one-octet value 0xAA is never assigned as the L-type protocol identifier of a network-layer <sup>11</sup> protocol. This allows the HLPDE to distinguish the PIF with respect to the Type 2 PIF encoding of an L-<sup>12</sup> Type protocol identifier, 9.5.1.1.

## 13 9.5.1.3 Type 2 PIF encoding of an O-Type protocol identifier

14 Type 2 PIF encoding of an O-Type protocol identifier entails embedding the protocol identifier as illustrated 15 in Figure 7.

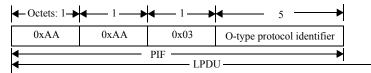


Figure 7—Type 2 PIF encoding of an O-type protocol identifier

<sup>16</sup> The O-Type protocol identifier is shall not be set to begin with 0x000000. This allows the HLPDE to <sup>17</sup> distinguish the PIF with respect to the Type 2 PIF encoding of an E-Type protocol identifier.

#### 18 9.5.1.4 SNAP encoding

<sup>19</sup> Both the Type 2 PIF encoding of an E-Type protocol identifier and the Type 2 PIF encoding of an O-Type <sup>20</sup> protocol identifier are also known as Subnetwork Access Protocol (SNAP) encoding. SNAP encoding of an <sup>21</sup> EtherType per Figure 6 was first described in RFC 1042 and is known as the RFC 1042 form of SNAP.

### 1 9.5.2 Type 3 PIF encoding

#### 2 9.5.2.1 Type 3 PIF encoding of an E-Type protocol identifier

<sup>3</sup> Type 3 PIF encoding of an E-Type protocol identifier entails embedding the protocol identifier as illustrated 4 in Figure 8.




Figure 8—Type 3 PIF encoding of an E-type protocol identifier

<sup>5</sup> The PIF contains only the EtherType.

6 NOTE—The EtherType is uniquely distinguishable from any possible value of the Length field, 9.5.2.2.

#### 7 9.5.2.2 Type 3 PIF encoding of an L-Type protocol identifier

8 Type 3 PIF encoding of an L-Type protocol identifier entails embedding the protocol identifier as illustrated 9 in Figure 8.

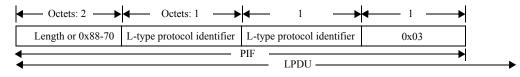


Figure 9—Type 3 PIF encoding of an L-type protocol identifier

10 The initial field is typically a Length, which takes a value no greater than 0x05DC. Since the minimum 11 EtherType value is 0x0600, the HLPDE can distinguish this encoding with respect to the Type 3 PIF 12 encoding of an E-Type protocol identifier. When using a Length, the value of the Length field assigned by 13 the LLC indicates the length of the LLC service data unit in octets, plus 3, but never exceeding 0x05DC. 14 Some MAC sublayers (in particular, that of IEEE Std 802.3) specify that the LLC service data unit may be 15 padded to meet a minimum length, with the Length field unchanged. In this case, the length and the Length 16 field are temporarily inconsistent during transmission; however, the Length field is then used to remove the 17 padding prior to delivery to the LLC.

18 In lieu of a Length, Type 3 PIF encoding of an L-Type protocol identifier alternatively uses the LLC 19 Encapsulation EtherType (value 88-70), which is never used as an E-Type protocol identifier and does not 20 indicate a length. This allows, for example, Type 3 PIF encoding of an L-Type protocol identifier even when 21 the LLC service data unit is too long to be expressed in the limited range of the Length field.

22 The LLC Encapsulation EtherType does not allow depadding of padded short frames. Likewise, Type 3 PIF 23 encoding of an E-Type protocol identifier does not provide a Length for depadding. In either case, the 24 higher-layer procotol might need to provide a depadding service for short frames. If the LLC service data 25 unit is sufficiently long that MAC padding is not added, then the Length value is not used by the MAC and 26 the LLC Encapsulation EtherType functions identically to a Length value.

## 27 9.5.2.3 Type 3 PIF encoding of an O-Type protocol identifier

28 Type 3 PIF encoding of an O-Type protocol identifier entails embedding the protocol identifier in a seven-29 octet PIF per Fig. LT-O.




Figure 10—Type 3 PIF encoding of an O-typeprotocol identifier

<sup>1</sup> The initial field is the OUI Extended EtherType which is never used as an E-Type protocol identifier. This <sup>2</sup> allows the HLPDE to distinguish this encoding with respect to the Type 3 PIF encodings of the E-Type and <sup>3</sup> L-Type protocol identifier. Details of the O-Type protocol identifier are provided below.

#### 4 9.5.3 Encoding type and PIF length

5 Type 3 PIF encoding is more efficient than Type 2 PIF encoding for carrying the E-type protocol identifier 6 due to a smaller PIF: 2 octets vs. 8 octets. E-type protocol identifiers are typically the most common in use. 7 Type 3 PIF encoding is also more efficient than Type 2 PIF encoding for carrying the O-type protocol 8 identifier: 7 octets vs. 8 octets. Type 2 PIF encoding is more efficient than Type 3 PIF encoding for carrying 9 the L-type protocol identifier: 3 octets vs. 5 octets.

## 10 9.6 Context-dependent identifiers

11 The IEEE RA tutorial [B2] explains the creation of context dependent identifiers. Just as the OUI is 12 extended to create EUI-48 and EUI-64 identifiers, or a CID can be extended to create a locally administered 13 MAC address, other extended identifiers can be created from an OUI or CID assignment. Such extended 14 identifiers are referred to as context-dependent identifiers. These identifiers are not necessarily globally 15 unique, but are intended to only be unique within a well specified context.

16 In some cases, the context of a context-dependent identifier is the IEEE 802 LAN. Since this is the same 17 context in which local identifiers operate, the SLAP of Clause 8 provides a basis to assign unique context-18 dependent identifiers, such as NUI-48 and NUI- 64, within that context.