1

# Questions about the IEEE 802 Architecture

Notice to WG Chair: This contribution is "previously published" per the IEEE SA Copyright Policy, as it incudes material previously published in IEEE Std 802, IEEE Std 802.1Q, IEEE Std 802.1AX, and IEEE Std 802.1CB.

Note: Personal views of contributor expressed herein.

Roger Marks (EthAirNet Associates; Huawei)

roger@ethair.net

+1 802 capable

### 2 December 2021

## What is the IEEE 802 Family?

### • IEEE Std 802 says:

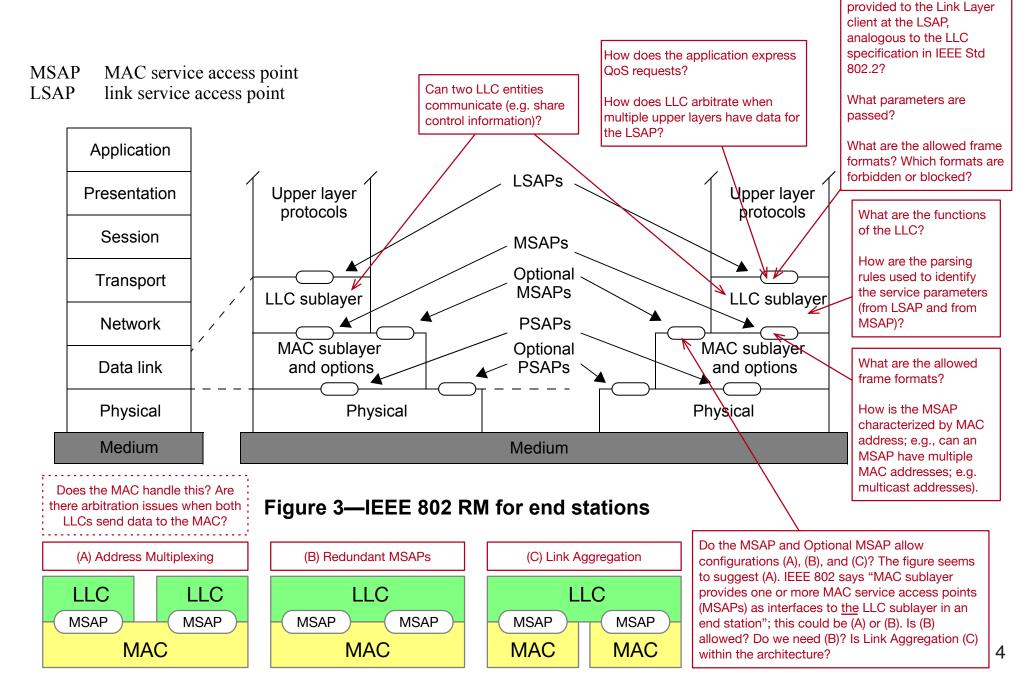
- This standard serves as the foundation for the <u>family of IEEE 802</u> <u>standards</u> published by IEEE for local area networks (LANs), metropolitan area networks (MANs), personal area networks (PANs), and regional area networks (RANs).
- several types of medium access technologies are currently specified in the <u>family of IEEE 802 standards</u>
- What is a "Family of Standards"?
- In what way are the standards "related":
  - The nature of the relationship is not explained or explored.
- What do IEEE 802 standards have in common?
  - They largely share addresses.
- So, is this a family, or simply a group of "roommates" with some shared addresses?

## Architecture in IEEE Std 802

- IEEE Std 802 covers "Overview and Architecture"
- The Scope includes
  - "the IEEE 802 architecture is defined"
- The word "architecture" appears sparsely.
- No content purports to specify the architecture.
- The closest to a specification of the architecture is in Clause 5 ("Reference models (RMs)"), which says
  - "Figure 3 shows the architectural view of IEEE 802 RM for end stations and its relation to the OSI/RM. A variation of the model applies within bridges, as described in 5.3.2."
- Where is the IEEE 802 architecture specified?

## IEEE 802 Reference Model

What are the characteristics of the Link Laver service



## IEEE 802: LLC and HLPDE

IEEE Std 802 says "The higher layer protocol discrimination entity (HLPDE) is used by the LLC sublayer to determine the higher layer protocol to which to deliver an LLC sublayer protocol data unit (PDU). Two methods may be used in the HLPDE. The two methods are... (EPD) and (LPD)." •Does the MAC care which one is used?

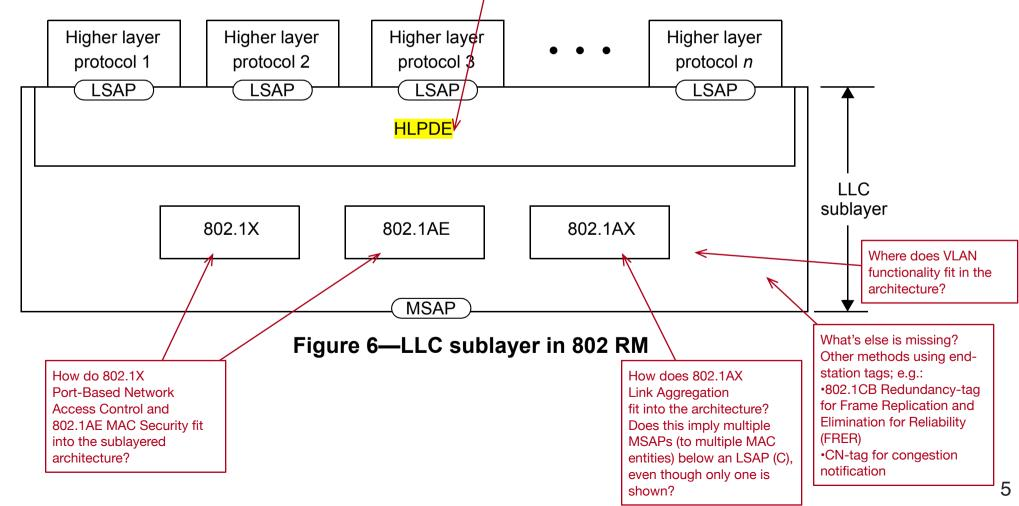
•How does the recipient LLC know which one was used?

•Does the LL Client need to be able to support both, know the HLDPE method of the LLC, and format frames accordingly?

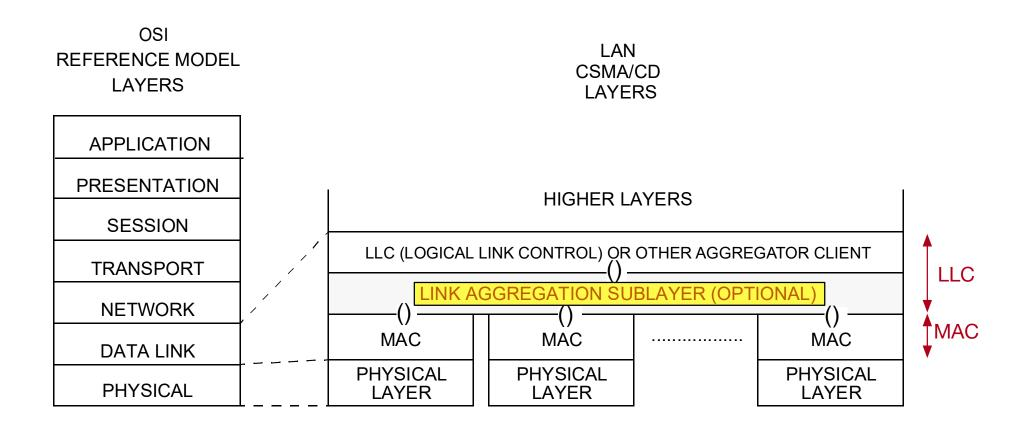
•Can each LL Client select its preferred identifier type (e.g. DSAP/SSAP, EtherType, OUI-based, etc.)?

•What does the IEEE Std 802 Introduction (which "is not part of IEEE Std 802-2014") mean by "While the protocol identification mechanism specified by ISO/IEC 8802-2 (IEEE Std 802.2<sup>™</sup>, withdrawn) is still used, its use for new standards has been deprecated." In which standard is it deprecated?

The LLC sublayer contains a variety of entities, as illustrated in Figure 6.



### (C) 802.1AX Link Aggregation in the LLC



#### Figure 6-1—Architectural positioning of Link Aggregation sublayer

### Tags and Shims

What is the role of tags and shims in the 802 architecture? They are not mentioned in IEEE Std 802.

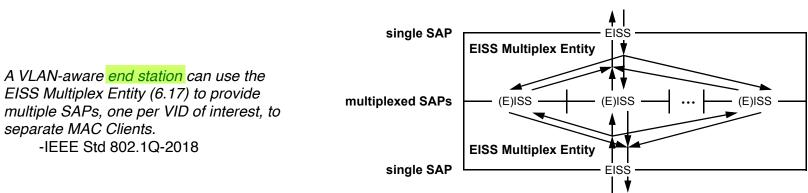
Per 802.1Q:

•Tag header: A header that allows priority information, and optionally, Virtual Local Area Network (VLAN) identification information, to be associated with a frame.

•Tagged frame: A frame that contains a tag header immediately following the Source MAC Address field of the frame.

•shim: A protocol entity that uses the same service as it provides. NOTE—Within this standard, shims make use of the Internal Sublayer Service (ISS) or the Enhanced Internal Sublayer Service (EISS).

IEEE Std 802 need not detail bridge architecture, but some tags are used in end stations. Sometimes the architecture is unclear.



The EISS Multiplex Entity enables shims defined for the ISS to use the EISS. Figure 6-6 illustrates two EISS Multiplex Entities placed back-to-back.

Figure 6-6—Two back-to-back EISS Multiplex Entities

### Protocol stack per 802.1CB (FRER) (Informative Annex C.1)

	Upper layers	
<b>▲</b>	Sequence generation function (7.4.1)	
	Stream splitting function (7.7)	
In the 802 architecture, everything between MAC and upper layers is LLC, so this is all within LLC.	Sequence encode decode function (7.6)	
	Stream identification function (6.2)	
•	IEEE 802.1AX Link Aggregation	
•	мас мас	
	РНҮ РНҮ	
	<u> </u>	
Figure C-2-	-Protocol stack for End System B in Fi	igure C-1
Figure C-2-	-Protocol stack for End System B in F	igure C-1
Figure C-2-	–Protocol stack for End System B in F	igure C-1
Figure C-2-	–Protocol stack for End System B in F	igure C-1
Figure C-2-	Protocol stack for End System B in Fi	igure C-1
Figure C-2-	<u>ــــــــــــــــــــــــــــــــــــ</u>	igure C-1
In the 802 architecture, everything between MAC	Upper layers	igure C-1
•	Upper layers Sequence recovery function (7.4.2)	igure C-1
In the 802 architecture, everything between MAC	Upper layers Sequence recovery function (7.4.2) Sequence encode/decode function (7.6)	igure C-1
In the 802 architecture, everything between MAC	Upper layers Sequence recovery function (7.4.2) Sequence encode/decode function (7.6) Stream identification (6)	igure C-1
In the 802 architecture, everything between MAC	Upper layers Sequence recovery function (7.4.2) Sequence encode/decode function (7.6) Stream identification (6) IEEE 802.1AX Link Aggregation	igure C-1

**Destination MAC address** 0 6 Source MAC address 6 6 C-TAG EtherType 12 2 Priority, DE, VLAN ID 14 2 2 R-TAG EtherType 16 Reserved 18 2 Sequence number 2 20 Payload Length/EtherType 22 2 Data 24 n Frame Check Sequence 24+n 4

Offset

Length

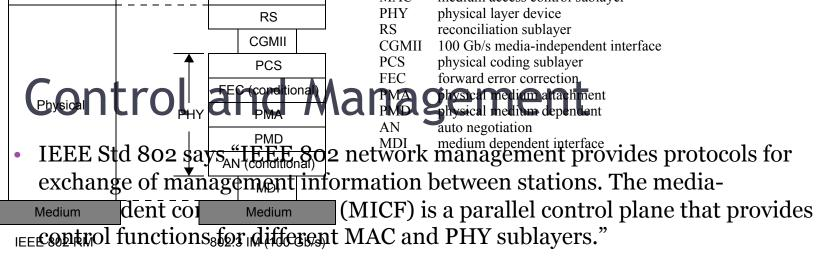
Field

#### Figure 8-3—Example Ethernet frame format

Figure C-3—Protocol stack for End System G in Figure C-1 and Figure C-4

## Link Layer Service

- What is the Link Layer Service that IEEE 802 provides to the application at the upper layers?
- Open Systems Interconnection (OSI) specifies 7 layers.
- ITU-T X.212 (OSI "Data Link Service [DLS] Definition") describes the service provided by the DLS to the Network Layer
  - includes
    - Characterization of the service provided
    - Primitive actions and events
  - Abstract specification, but many details (body is 26 pages)
  - specifies that the DLS "transfers DLS user data transparently, without restricting or interpreting the content or format of the data."
  - Specifies that DLS user can request QoS characteristics
  - etc.
- IEEE Std 802.2 describes the LLC service
- What is IEEE 802 Link Layer Service at the LSAP?



- <sup>a</sup> Figure 4 IEEE 802 RM and an example of an end-station IM (100 Gb/s) Is this sufficient to describe all control in the IEEE 802 network?

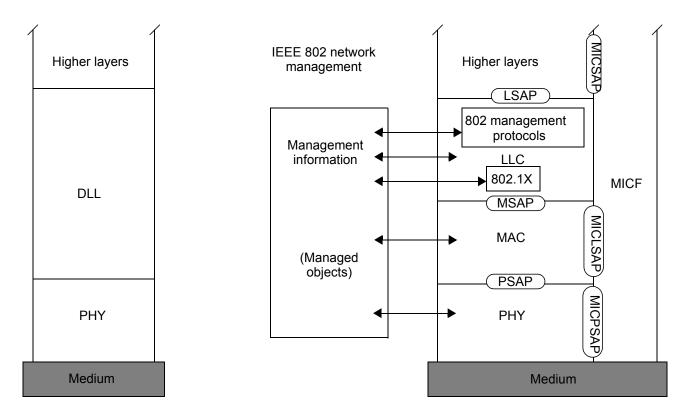


Figure 5—IEEE 802 RM with end-station management, security, and MIH

# Followup Questions

- It is possible to answer the questions herein in a way that is consistent with existing IEEE 802 standards?
- Would a clarified IEEE 802 architecture and IEEE 802 Link Layer service provide an easier way for applications to make use of IEEE 802 networks, independent of the specific MAC in use?
- Would a clarified IEEE 802 architecture and IEEE 802 Link Layer service provide an easier route to improving IEEE 802 functionality and making it available to network clients?

## Further information

- 802.1-21-0045-02-ICne (2021-09-23)
  ELLA: What is the IEEE 802 Link Layer Service?
- 802.1-21-0060-04-ICne (2021-11-03)
  - ELLA: Proposed Aspects of IEEE Std 802 Revision
- 802.1-21-0073-00-ICne (2021-11-18)
  - ELLA: What's missing from the IEEE 802 Architecture?