ELLA: Proposed Aspects of IEEE Std 802 Revision

Roger Marks (EthAirNet Associates)

roger@ethair.net

+1 802 capable

28 October 2021

IEEE Std 802 - History

- IEEE Std 802-1990
- IEEE Std 802-2001
 - IEEE Std 802a-2003: Playpen EtherTypes
 IEEE Std 802b-2004: OID hierarchy
- IEEE Std 802-2014
 - IEEE Std 802c-2017: Local MAC Address Usage
 - IEEE Std 802d-2017: URN allocation
 - P802f: YANG Data Model for EtherTypes
 - WG ballot opened, June 2021
- Procedurally, revision should follow before further amendments

IEEE Std 802 - Contents

- 1. Overview, Scope, Purpose
- 2. Normative references
- 3. Definitions
- 4. Family of IEEE 802 standards
- 5. Reference models (RMs)
- 6. General requirements for an IEEE 802 network
- 7. IEEE 802 network management
- 8. MAC addresses
- 9. Protocol identifiers
- 10. Allocation of OID values
- 11. Allocation of URN values
- Annex A (informative) Bibliography
- Annex B (informative) Reference models for IEEE 802 standards
- Annex C (informative) Examples of bit ordering for addresses
- Annex D (informative) List of IEEE 802 standards
- Annex E (informative) History
- [Annex F: (informative) YANG representation example (P802f)]

Proposal on how to revise

- 4. Family of IEEE 802 standards (pp 7-10)
 - 4.1 High-level view of IEEE 802 networks: revise; explain the commonality
 - 4.2 List of applications: delete
 - 4.3 Internationalization: minimize
 - 4.4 List of standards and projects: delete
- 5. *Reference models (RMs)* (pp 11-18): replace with LL Service & Architecture
 - 5.1 Describes Link Layer (LL) as one LLC over various MACs: replace
 - Describes media-independent handover: delete
 - 5.2 Reference model for end stations (LLC/MAC/PHY): replace
 - 5.3 Interconnection: replace
 - Barely mentions VLANs or priority; no reference to their role in architecture
- 6. General requirements for an IEEE 802 network (p 19)
 - Replace with (conformance-related?) description of LL service provided to client
- 7. *IEEE 802 network management* (pp 20-21): replace
- 8. *MAC Addresses* (pp 22-27, plus pp 12-19 of 802c)
 - Revise; merge with LL Service and Architecture
- 9. Protocol identifiers (pp 28-34)
 - Lists many 802.3 MAC frame formats, without assigning fields to layers
 - Who's responsible for adding and stripping those fields?
 - Replace; merge with LL Service and Architecture

IEEE Std 802 - Proposed Revision

- 1. Overview, Scope, Purpose
- 2. Normative references
- 3. Definitions
- 4. Family of IEEE 802 standards
- 5. Network and application scenarios served by IEEE 802
- 6. IEEE 802 Link Layer Service and Architecture
- 7. General requirements for an IEEE 802 network
- 8. IEEE 802 network management
- 9. Allocation of OID values
- 10. Allocation of URN values
- Annex A (informative) Bibliography
- Annex B (informative) Reference models for IEEE 802 standards
- Annex C (informative) Examples of bit ordering for addresses
- Annex D (informative) List of IEEE 802 standards
- Annex E (informative) History
- Annex F: (informative) YANG representation example

Link Layer Service and Architecture

- Layers, sublayers, and SAPs
 - LLC & LSAP
 - MAC & MSAP
 - PHY
 - VLAN-aware and priority-aware end station

• Link Layer (LL) service specification

- LL Service User and LL Service Provider
- LL modes
 - Service Characteristics
 - Transparency
 - Data loss, data insertion, data duplication, misordering, priority, QoS, time-sensitivity, flow control,...
- LL Service primitives
- LL Service parameters
- LL Service sequences of actions and events
- MAC service specification
 - Refer to IEEE Std 802.1AC
- LSAP addresses and protocol discrimination
- MAC address
- Bridging and relay architecture

Service Characteristic statements

- 802.2:
 - connectionless-mode service... may be useful when higher layers provide any essential recovery and sequencing services so that these do not need replicating in the data link layer.
- 802.1Q:
 - The MAC Service (IEEE Std 802.1AC) permits a negligible rate of reordering of frames with a given priority for a given combination of destination address, source address, and flow hash, if present, transmitted on a given VLAN.
 - Note: This is an inaccurate characterization of 802.1AC.
- *IEEE Std 802.1AC*
 - In general, the MAC Service provider can perform any or all of the following actions: Discard objects, Change the order of the objects
 - The MAC Service exhibits a negligible rate of the following: Object duplication, Reordering of objects for a given priority
 - Awareness of the characteristics of the MAC Service provided, e.g., the rate at which objects can be discarded, duplicated, or misordered, is part of the MAC Service user's a priori knowledge of the environment.
 - Although the MAC Service maintains the integrity of individual MSDUs, it does not necessarily deliver them to the receiving MAC Service user in the order in which they are presented by the transmitting MAC Service user, for example in cases where they have different priorities.

VLAN/priority-aware end station

• IEEE Std 802:

- IEEE Std 802.1Q specifies the method by which the MAC service is supported by virtual bridged LANs, the principles of operation of those networks, and the operation of VLAN-aware bridges,...
- Nothing about VLAN-aware end stations.
- 802.1Q (6.3 Support of the MAC Service) :
 - On the individual LANs of a Virtual Bridged Network, frames for different VLANs can be distinguished by the addition of a VLAN tag as the initial octets of a frame's MSDU.
 - A VLAN-aware end station can use the EISS Multiplex Entity (6.17) to provide multiple SAPs, one per VID of interest, to separate MAC Clients.

EISS Multiplex Entity

Per 802.1Q:

On the individual LANs of a Virtual Bridged Network, frames for different VLANs can be distinguished by the addition of a VLAN tag as the initial octets of a frame's MSDU.

A VLAN-aware end station can use the EISS Multiplex Entity (6.17) to provide multiple SAPs, one per VID of interest, to separate MAC Clients.

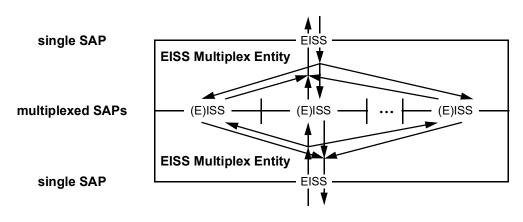
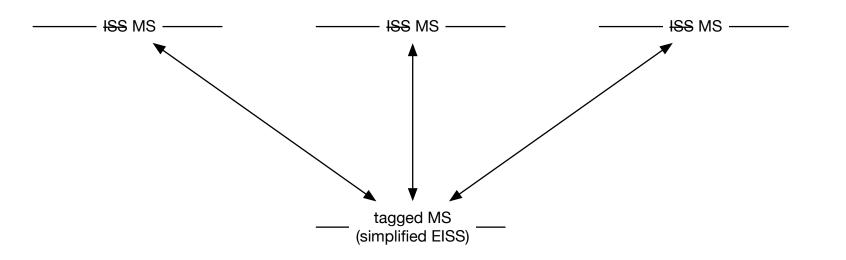
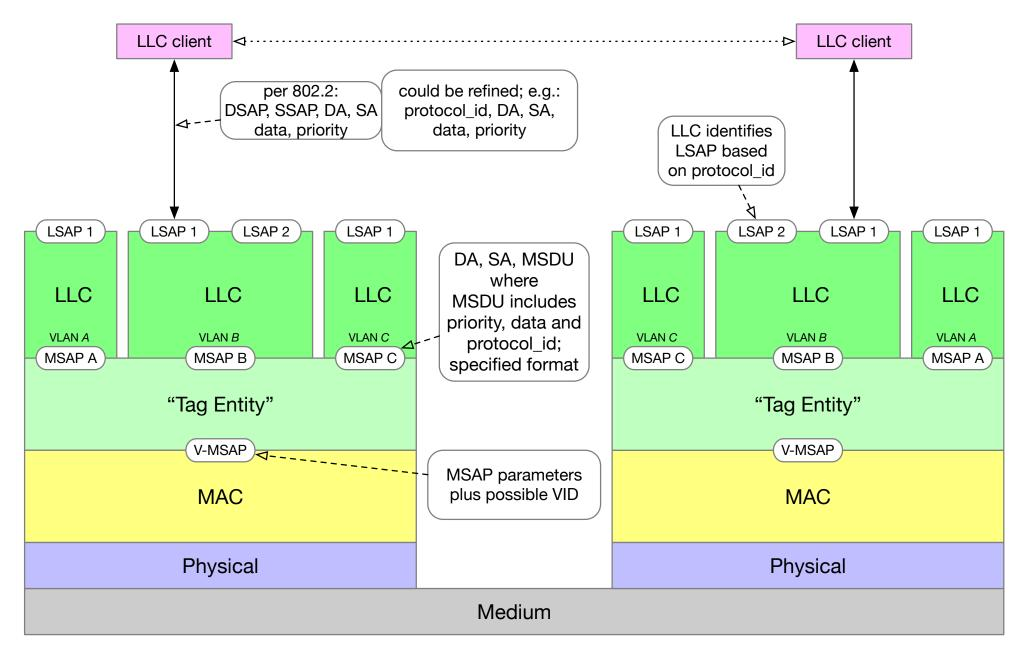


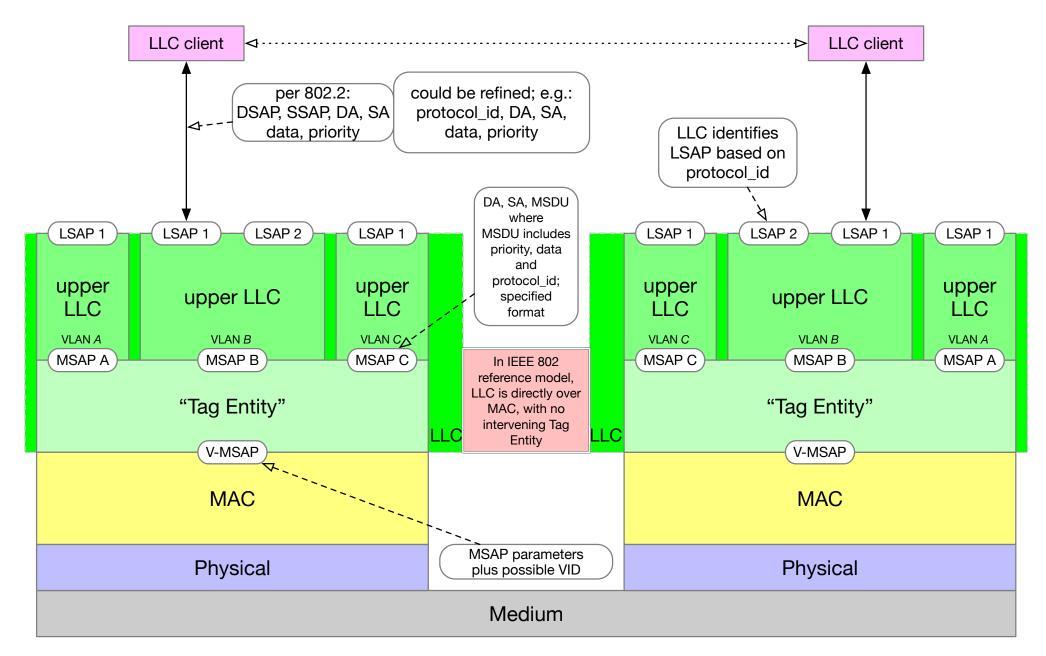
Figure 6-6—Two back-to-back EISS Multiplex Entities



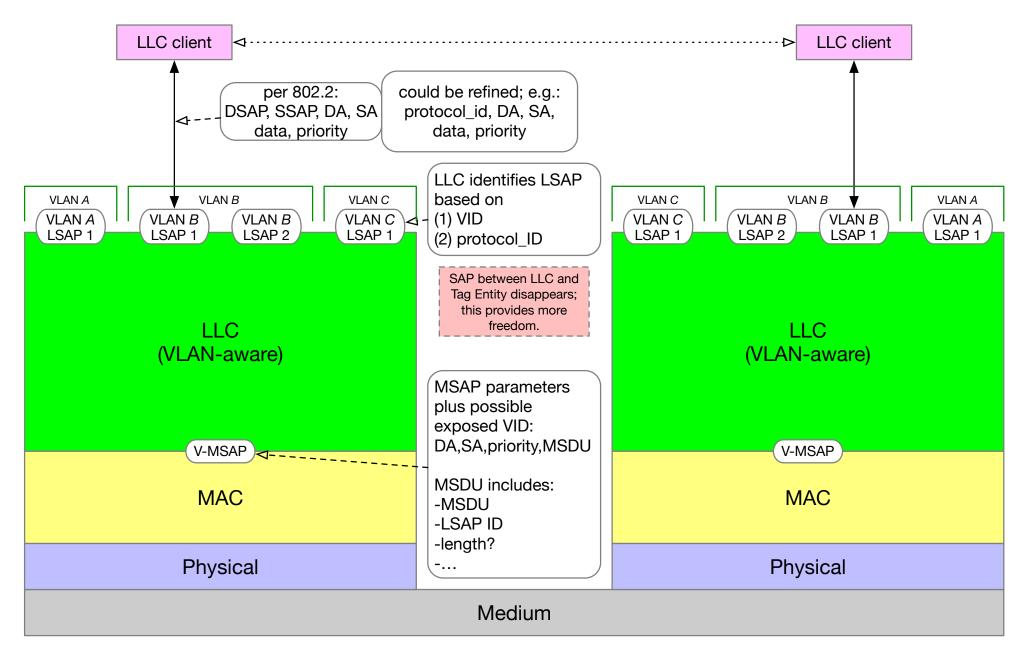
schematic End Station Architecture...



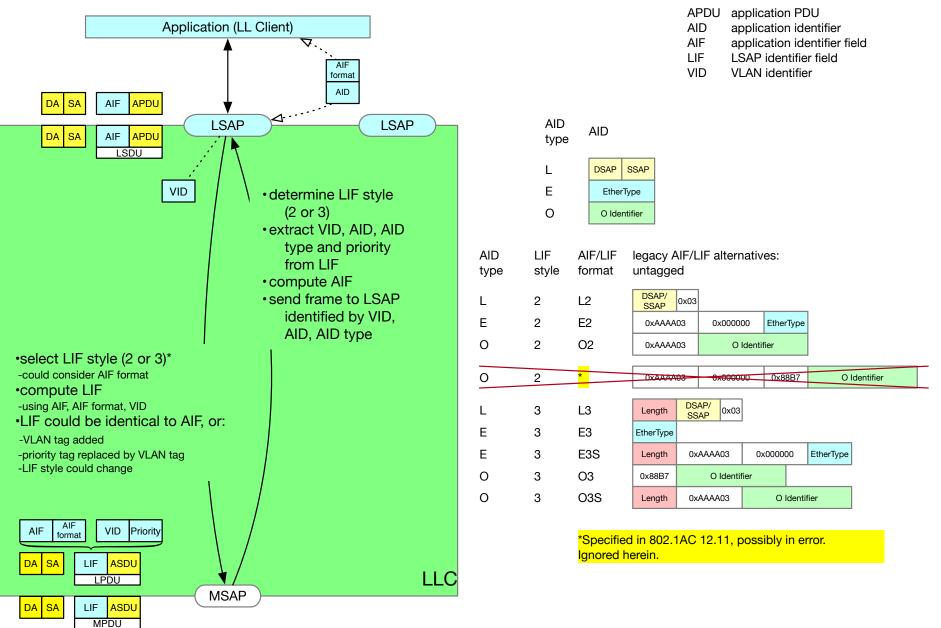
schematic End Station Architecture...



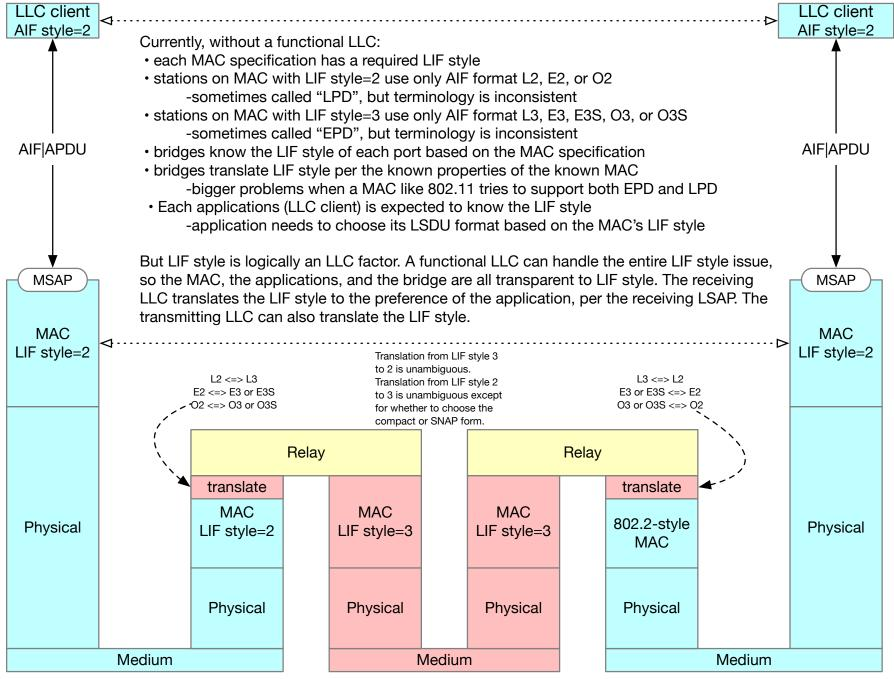
schematic End Station Architecture



LLC operation



LIF style without a functional LLC



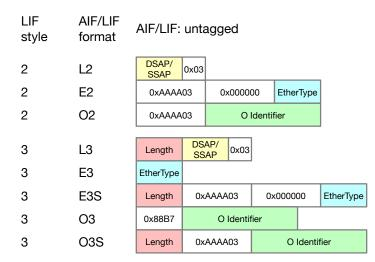
Functional LLC, Greenfield

LLC client AIF style=2 AIF APDU LSAP LIF style translation MSAP MAC, any LIF style	 With a functional LLC ever LLC client chooses any Al source LLC knows client's at source, LLC translates destination LLC translates need not match the sourc LIF translation in the sourc style and any AIF format. However, this is a problem frames in unexpected AIF s Note: We also need to sho presume that it cannot. 	IF format and uses i s AIF format at the L all ingress LLC fram s all egress LLC fran ce LIF style e LLC allows the so for destination devi style. w that the MAC ope	cy to consider, this v t permanently SAP es to LIF style = 1 nes to LSAP AIF style urce LLC client freed ces lacking an LLC; erates without either	e dom to choose ei they may receive LIF style. People	some	LLC client AIF style=3 AIF APDU LSAP LIF style translation MSAP MAC, any LIF style			
	no translation no translation								
	Rel	ay	Re	lay					
Physical	MAC, any LIF style	MAC, any LIF style	MAC, any LIF style	MAC, any LIF style		Physical			
	Physical	Physical	Physical	Physical					
	Medium	Mec	lium		Medium				

Functional LLC, Backward Compatible

LLC client AIF style=2	 With a functional LLC eve LLC client chooses any A source LLC knows client at source, LLC translates destination LLC translate -but no destination LLC LIF translation in the source style. But this introduces a probound of the problem is solved if we have a solve a	AIF format and uses 's AIF format at the s all ingress LLC fra es all egress LLC fra translation is needed ce LLC allows the s olem. All earlier LIF es translating (2 or asy to examine the core of the probler we can identify the I	s it permanently LSAP mes to the default LI ames to LSAP LIF sty ed if bridges do it source LLC client free translations were fro 3) to 2, or (2 or 3) to frame and determine n since the beginning	IF style per the M yle edom to choose o m LIF style 2 or 3 3. This is more cl e whether its LIF s g. DU.	either LIF 5, or 3 to 2. nallenging,	LLC client AIF style=3 AIF APDU LSAP LIF style translation MSAP MAC, any LIF style
	translate o		translate			
	Rela	ау	Re	lay		
Physical	MAC, any LIF style	MAC, any LIF style	MAC, any LIF style	MAC, any LIF style		Physical
	Physical	Physical	Physical	Physical		
	Medium	Mec	lium		Medium	

LIF style: untagged and tagged



AIF/LIF: tagged

I IF

3

3

3

3

3

style

AIF/LIF

format

In order to determine the LIF format, we need two assumptions:

(1) 0xAAAA is never used as an AID. It is not a current EtherType assignment and should be assigned for only SNAP use. This was also proposed (for a different reason) in:

https://www.ieee802.org/1/files/public/docs2009/h-rev-seaman-receive-only-protocol-0509-01.pdf (2) AIF format L2 is never used if DSAP/SSAP is a length [<0x05DD (1501)] or could be a possible EtherType

With these assumptions:

if frame begins with 0xAAAA03 then LIF style 2 else

if first 2 bytes of frame are >=0x0600 (1536) then LIF style = 3 else

if first 2 bytes of frame are <=0x05DC (1500) then LIF style = 2

How to ensure Assumption (2)?

-solution 1: tag all DSAP/LSAP frames. The LLC converts any L2 format to L2T. -solution 2: solution 1, minus some exceptions (e.g., 0x4242, 0xFEFE are presumed L2) -those exceptions could still be used as EtherType in any LIF format except E3 -it's not clear we need an exception for 0x4242; it is currently used only in L3 format

Instead of EPD or LPD, we have universal protocol discrimination (UPD). Applications can choose their favorite AID type and AIF format, regardless of the MAC. Frames will be delivered in the requested AIF format; the same app can choose a different format per LSAP. Bridges need not (but may) translate AIF format.

See also R. Marks, "LLC Theory and Protocol Discrimination https://mentor.ieee.org/802.11/dcn/21/11-21-0092-01-0arc.pdf>

2	L2T	0xAAAA03	0x000000	0x8100	TCI	Length	DSAP/ SSAP 0x03]	
2	E2T	0xAAAA03	0x000000	0x8100	TCI	EtherType			<mark>Per 802.1Q G.3 and 802.1AC 12.3</mark>
2	O2T	0xAAAA03	0x000000	0x8100	TCI	Length	0xAAAA03	O Identifier	

L3T	0x8100	TCI	len	DSAP/ SSAP 0x	03		
E3T	0x8100	TCI	EtherType				
E3ST	0x8100	TCI	len	0xAAAA03	0x0000	0x000000	
ОЗТ	0x8100	TCI	0x88B7	O Identifier			
<mark>O3ST</mark>	0x8100	TCI	len	0xAAAA03	0	O Identifier	

Note regarding L3T, E3ST, and O3ST: Per IEEE Std 802.3, the "Length" field serves for depadding padded frames. However, when a tag is used, the Length/Type field is a Type, and no length information in the frame is used for depadding. Therefore, in a tagged frame, the value of the field is ignored. Here it is called "len," not "Length," to indicate that fact. The length could still be used to depad in the MAC is the tag was removed; or depadding could be specified in the LLC. If MAC depadding functionality is absent, there is little value in format E3ST or O3ST; perhaps they could be stricken. However, it is impossible to strike L3T since no alternative is available. Note also: Some applications may believe that LLC protects against padding if LIF style 2 is used, but Ethernet cannot if the frame is tagged. So, should that be explicitly NOT promised? Or should that function be supposed within the LLC?

Next topic: MSAP Multiplicity

Per IEEE Std 802-2014:

The MAC sublayer provides one or more MAC service access points (MSAPs) as interfaces to the LLC sublayer in an end station.

What is this MSAP multiplicity per end station? [Note: No indication that this is VLAN multiplexing.]

How is the MSAP characterized? Is an MSAP identified by one and only one MAC address?

- -MAC Client can send frames from multiple SAs; the SA of each frame is a MAC service parameter.
- -MAC Client can receive frames to multiple DAs.

-the DA and SA are exposed to the MAC Client, so it can discriminate based on them

-LSAP "source_address" and "destination_address" parameters provide ... logical concatenation of the MAC address field (SA and/or DA) and... (SSAP/DSAP)

• So: the MSAP is characterized by the list of all MAC addresses that it is configured to receive. -this is not a multiplicity of MSAPs

-We do not need multiple MSAPs per end station.

-A hardware device could have multiple "end stations," each with an MSAP.

